
Specialty Products



SPECIFICATION

Furnish and install high-impact plastic Washing Machine Outlet Box with brass valves as manufactured by LSP Products Group/Specialty Products.

DESIGN FEATURES

- · Patented box design provides left, center and right waste options.
- · Box knockouts accept either waste or water lines.
- · Built-in test cap in box.
- · Adjustable faceplate accommodates up to 5/8" wall thickness.
- EZ-Turn Quarter-Turn Ball Valves made of durable brass resists cracking and corrosion and allows fingertip control of water flow.
- Simplex Valve consolidates hot and cold water connections into one levercontrolled unit.
- · EZ-Turn valves have long-lasting o-rings and tough Teflon seats.
- Slim-line box profile allows for 1" backing.



3689 Arrowhead Drive, Carson City, NV 89706 Phone (800) 854-3215 Fax (800) 243-1777 E-mail sales@lspproducts.com Website www.lspproducts.com

Content matter is subject to change at any time. It is the user's

responsibility to ensure the most updated revisions are obtained. SP/S-2037 (08-02) Rev 3

PLASTIC UNIVERSAL WASHING MACHINE OUTLET BOX

Specification Sheet

COMPLIANCES/LISTINGS

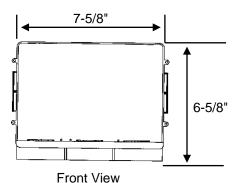
- · IAPMO File #0901
- · Valve also meets or exceeds:

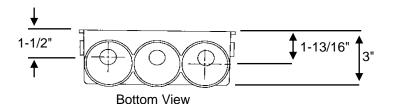
ASME A112.18.1 Standard NSF Standard 61

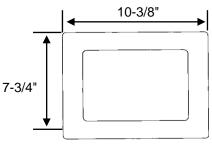
OPTIONAL

- · Deep faceplates available, accommodates up to 1" wall thickness
- · Replacement faceplates available:

White - Part No. OB-901 Beige - Part No. OB-900







Face Plate

Product Submittal	
Job Name	
Date	
Part Number	Quantity
Architect	
Contractor	

Specialty Products[™]

Part No	Color	Description		
WITHOUT V	ALVES			
OB-100	Beige	Without Valves		
OB-101	White	Without Valves		
WITH PEX \	WITH PEX VALVES			
UNASSEME	BLED			
OB-321	White	Unassembled		
ASSEMBLED				
OB-323	White	Center Outlet		
OB-325	White	Left Outlet		
OB-327	White	Right Outlet		
WITH CPVC VALVES				
UNASSEME				
OB-350	Beige	Unassembled		
OB-351	White	Unassembled		
ASSEMBLED				
OB-354	Beige	Left Outlet		
OB-356	Beige	Right Outlet		
OB-353	White	Center Outlet		
OB-355	White	Left Outlet		
OB-357	White	Right Outlet		
WITH M.I.P. VALVES				
UNASSEME	BLED			
OB-102	Beige	Unassembled		
OB-103	White	Unassembled		
ASSEMBLE	D			
OB-200	Beige	Center Outlet		
OB-202	Beige	Left Outlet		
OB-204	Beige	Right Outlet		
OB-201	White	Center Outlet		
OB-203	White	Left Outlet		
OB-205	White	Right Outlet		
WITH REHAU VALVES				
UNASSEME				
OB-371	White	Unassembled		
ASSEMBLE				
OB-373	White	Center Outlet		
OB-375	White	Left Outlet		
OB-377		Right Outlet		
	BO VALVES			
UNASSEME		المعموم عدادا حا		
OB-331	White	Unassembled		
ASSEMBLE		Dight Outlet		
OB-337	White	Right Outlet		
OB-338	White	Center Outlet		
WITH VIEGA PEX VALVES UNASSEMBLED				
		l language estate d		
OB-341	White	Unassembled		
ASSEMBLE OB-343	<i>D</i> White	Center Outlet		
UD-343	vvnite	Center Outlet		

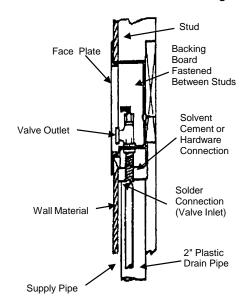
^{*}Add "-T" to the end of the part number for Tract Pack (faceplates packaged separately)

PLASTIC UNIVERSAL WASHING MACHINE OUTLET BOX

Specification Sheet

NEW: Thinner Design Allows

The Use Of Backing



Side View Installation INSTALLATION INSTRUCTIONS

- 1. Position box between studs to desired height.
- Secure box to a backing board with screws or nail bracket(s) on box to front of stud(s). In both cases the front edge of the box should be flush with wall material.
- Cut or punch opening in bottom box if necessary for 2" plastic drain pipe Solvent cement pipe to bottom of box.
- 4. When installing valves follow your local codes.
- 5. Install face plate by pushing plate into box until plate is flush against the wall material.



3689 Arrowhead Drive, Carson City, NV 89706
Phone (800) 854-3215 Fax (800) 243-1777
E-mail sales@lspproducts.com Website www.lspproducts.com

Content matter is subject to change at any time. It is the user's responsibility to ensure the most updated revisions are obtained.

SP/S-2037 (08-02) Rev 3

^{*}Add "-TOP" to the end of the part number for Top Mounted Valves