


ElectriFLEX LD[™] (Light Duty) Commercial Upright Electric Water Heater



Bradford White ElectriFLEX LD[™] Upright Electric Models Feature:

- Fully Automatic Thermostat Controls—Fast acting surface-mount thermostats with high limit energy cut-off (manual reset) for safety.
- Direct Heat Transfer With Immersed Elements—Transfers heat directly and efficiently to the water. Screw-in style.
- Factory-Installed Hydrojet® Total Performance System—Sediment reducing device that also increases first hour rating of hot water while minimizing temperature build-up in tank.
- Vitraglas[®] Lining—An exclusively engineered enamel formula that provides superior tank protection from the highly corrosive effects of hot water. This formula (Vitraglas[®]) is fused to the steel surface by firing at a temperature of over 1600°F (871°C).
- Insulation System—2" (51mm) Non-CFC foam insulation covers the sides and top of the tank, reducing heat loss. This results in less energy consumption, improved efficiencies, and jacket rigidity.
- Water Connections—3/4" (19mm) NPT factory-installed true dielectric fittings extend water heater life and simplify water line connections (LE2120T has 1" (25mm) NPT dielectric waterway fittings).
- Factory-Installed Heat Traps—Design incorporates a flexible disk that reduces heat loss in piping and eliminates the potential for noise generation (Except LE2120T).
- Protective Magnesium Anode Rod—Provides added protection against corrosion for long-term, trouble-free service.
- **Steel Tank**—Heavy gauge steel automatically formed, rolled, and welded.
- Field Convertible—Units are shipped from factory standard Three Phase, Non-Simultaneous and can be converted to Single Phase and/or Simultaneous operation in the field.
- Field Conversion Kits—Change voltage and kW in the field (see options on following page).
- **T&P Relief Valve Installed**—All models have special tapping on top of tank.

Photo is of LE250S3-3





3 or 5-Year Limited Tank Warranties / 1-Year Limited Warranty on Component Parts.

For more information on warranty, please visit www.bradfordwhite.com For products installed in USA, Canada, and Puerto Rico. Some states do not allow limitations on warranties. See complete copy of the warranty included with the heater.

MANUFACTURED UNDER ONE OR MORE OF THE FOLLOWING U.S. PATENTS: 5,682,666; 7,634,976; 5,660,165; 5,954,492; 6,056,542; 6,935,280; 5,372,185; 5,485,879; 5,574,822; 7,971,560; 7,992,526; 6,684,821; 7,334,419; 7,866,186; 7,270,087; 7,007,748; 5,596,952; 6,142,216; 7,699,026; 5,241,770; 7,337,517; 7,665,211; 7,665,210; 7,063,132; 7,559,293; 7,900,589; 5,943,984; 8,082,888; 5,988,117; 7,621,238; 7,650,859; 5,761,379; 7,409,925; 5,277,171; 8,146,772; 7,458,341; 2,262,174. OTHER U.S. AND FOREIGN PATENT APPLICATIONS PENDING. CURRENT CANADIAN PATENTS: 2,314,845; 2,254,824; 2,108,186; 2,143,031; 2,409,271; 2,548,958; 2,112,515; 2,476,665; 2,239,007; 2,092,105; 2,107,012. Vitraglas^a and Hydrojet^a are registered trademarks of Bradford White Corporation.


Commercial Electric Water Heater

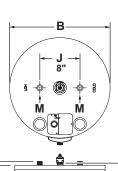
ElectriFLEX LD[™] Upright Models

Model Number	Nominal Gal. Capacity	Recovery at 100°F Rise*	A Floor to Top of Heater	B Jacket Dia.	C Floor to Water Conn.	D Floor to T&P Conn.	J C/L of Water Conn.	M Water Conn. NPT	Approx. Shipping Weight
	U.S. Imp. Gal. Gal.	U.S. Imp. GPH GPH	in.	in.	in.	in.	in.	in.	lbs.
LE230S3-3	30 25	18 15	471/8	18	47 ³ /4	477/16	8	3/4	85
LE240S3-3	40 33	18 15	475/8	20	483/4	493/8	8	3/4	103
LE250S3-3	50 42	18 15	475/8	22	48 9/16	491/8	8	3/4	130
LE265T3-3	65 54	18 15	60	22	61	61 9/16	8	3/4	156
LE280T3-3	80 67	18 15	60	24	61	61 ⁹ /16	8	3/4	183
LE2120T3-3	119 99	18 15	63	28	64 ¹³ / ₁₆	625/16	8	3/4	305
Model Number	Nominal Liter Capacity	Recovery at 56°C Rise* Liters/	A Floor to Top of Heater	B Jacket Dia.	C Floor to Water Conn.	D Floor to T&P Conn.	J C/L of Water Conn.	M Water Conn. NPT	Approx. Shipping Weight
		Hour	mm.	mm.	mm.	mm.	mm.	mm.	kg.
1 500000 0	111					1005	000	1 10	39
LE230S3-3	114	68	1197	457	1213	1205	203	19	
LE23053-3 LE240S3-3	151	68	1197 1210	457 508	1213	1205	203	19	47
	151 189	68 68	-	-	-		203 203	19 19	47 59
LE240S3-3 LE250S3-3	151	68	1210	508	1238	1203	203	19	47
LE240S3-3	151 189	68 68	1210 1210	508 559	1238 1233	1203 1248	203 203	19 19	47 59

Specify wattage and voltage when ordering. Use chart below for maximum wattages at certain voltages For 5 year models, change suffix "3" to "5". *Based on 4500W/4500W, Non-Simultaneous operation. NSF Kits available when ordering.

Wattage Limitations for					Recovery ▲ GPH Temperature Rise °F						
Non-Simultaneous and Simultaneous	Voltage				Wattage	60	80	90	100	120	
Operation	120V	208V	240V	277V	480V	1500W	10	8	7	6	5
1500W / 1500W	yes	yes	yes	yes	yes	2000W	14	10	9	8	7
2000W / 2000W	no	yes	yes	yes	yes	2500W	17	13	11	10	9
2500W / 2500W	no	yes	yes	yes	yes	3000W	21	15	14	12	10
3000W / 3000W	no	yes	yes	yes	yes	3500W	24	18	16	14	12
3500W / 3500W	no	yes	yes	no	no	4000W	28	21	18	16	14
4000W / 4000W	no	yes	yes	yes	yes	4500W	31	23	21	18	15
4500W / 4500W	no	yes	yes	yes	yes	5000W	34	26	23	21	17
5000W / 5000W	no	yes	yes	yes	yes	5500W	38	29	25	23	19
5500W / 5500W	no	no	yes	no	no	6000W	41	31	28	25	21
6000W / 6000W	no	no	no	yes	yes						



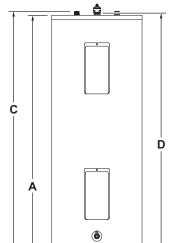


Meet or exceed ASHRAE 90.1b (current standard) C.E.C. Listed

Voltage and Wattage Conversion Kits

Simultaneous and Non-Simultaneous	Voltage										
Wattage	120V	208V	240V	277V	380V	480V					
1500W / 1500W	265-46409-01	265-46409-05	265-46409-13	265-46409-16	265-46409-24	265-46409-32					
2000W / 2000W	N/A	265-46409-06	265-46409-05	265-46409-17	265-46409-43	265-46409-33					
2500W / 2500W	N/A	265-46409-07	265-46409-06	265-46409-18	265-46409-25	265-46409-34					
3000W / 3000W	N/A	265-46409-08	265-46409-14	265-46409-19	265-46409-26	265-46409-35					
3500W / 3500W	N/A	265-46409-09	265-46409-07	N/A	265-46409-27	N/A					
4000W / 4000W	N/A	265-46409-10	265-46409-08	265-46409-20	265-46409-29	265-46409-36					
4500W / 4500W	N/A	265-46409-11	265-46409-09	265-46409-21	265-46409-30	265-46409-37					
5000W / 5000W	N/A	265-46409-12	265-46409-15	265-46409-22	265-46409-31	265-46409-38					
5500W / 5500W	N/A	N/A	265-46409-10	265-46409-40**	265-46409-44	265-46409-42**					
6000W / 6000W	N/A	N/A	N/A	265-46409-23	265-46409-45	265-46409-39					

Note: Chart can be used to determine maximum wattage at certain voltages. **INCOLOY[®] element only. Each kit will include two replacement elements, two gaskets, a rating plate overlay and one set of instructions. For water heaters with only one element, please retain the extra element and gasket as a service part.



General:

All models are exempt from NAECA requirements. All models ETL listed. These heaters are wired inter-locking (Non-Simultaneous, Three Phase) 240V with two 4500W elements, unless otherwise specified. All water and electrical connections are 3/4" NPT (19mm), 120 gallon (454L) model has 1" NPT (25mm). All models certified at 300 PSI test pressure (2068 kPa) and 150 PSI working pressure (1034 kPa.)

Dimensions and specifications subject to change without notice in accordance with our policy of continuous product improvement.

- BRADFORD WHITE IS -

AM[™] RICAN STRONG. BRADFORD WHITE WATER HEATERS Ambler, PA For field service, contact your professional installer or local Bradford White sales representative. Sales 800-523-2931 = Fax 215-641-1612 Technical Support 800-334-3393 = Email techserv@bradfordwhite.com Warranty 800-531-2111 = Email warranty@bradfordwhite.com International: Telephone 1-215-641-9400 = Email international@bradfordwhite.com / www.bradfordwhite.com Built to be the Best[™]

1410-A-0418

©2018, Bradford White Corporation. All rights reserved.