Submittal Sheet

1363BFSC

ANSI Compliant

Aquatic products may be specified as Lasco Bathware.

CUSTOMER:			STANDARD FEATURES
JOB NAME:			 Code compliant when fully equipped an Barrier-free design
PO #:			Center drain location
QUOTE #:		 Slip resistant, textured bottom [ASTM 	
SHIP TO:			CONFIGURATION
	LUMBING CONTRACTOR APPROVAL		□ Fully equipped with seat-ANSI Seat location □ L Includes 1½" diameter stainless steel L 1½" dia. X 18" vertical grab bar; whith fold-up seat; pressure balancing mixing shower assembly, (installed opposite si
C	GENERAL CONTRACTOR APPROVAL	//	CUSTOM OPTIONS (not avail Fixture Wall
	ENGINEER APPROVAL	//////	Horizontal L-shaped grab bar Stainless steel (1½" dia.) Powder-coated white (1½" dia.) Use the last statement of 20".
	ARCHITECT APPROVAL	DATE	☐ Hand-held shower assembly with 30" s☐ Pressure balancing mixing valve
			OPTIONAL ACCESSORIES

ADA compliant showers with NO interior threshold will have water IMPORTANT: escape onto the bathroom floor. Aquatic highly recommends you take the following precautions:

- 1. Install only the minimum number of ADA units without an interior threshold required for each job. If possible install Aquatic's accessible models that have a 1/2" interior threshold to reduce the amount of water that escapes from the shower.
- 2. When installing units with NO interior threshold, install a FLOOR DRAIN to control the water that escapes onto the bathroom floor.
- Depending on your application, you may choose to install Aquatic's vinyl flexible dam or removable threshold, which helps better retain water within the shower. However, these items may not necessarily meet ADA or other code requirements. Always confirm code compliance with your local building authority.

- nd installed according to guidelines
- -4621

i oliy eqoippeu wiili seuransi			
Seat location		□ RH	
Includes 11/2" diameter stainless	s steel L-sha	ped grab bar;	
11/2" dia. X 18" vertical grab bar; white-cushioned, L-shaped			

valve and hand-held ide of seat) per ANSI guidelines

lable if ANSI configuration is selected)

	Fixture Wall		☐ RH	☐ Back wall
Horizontal L-shaped grab bar				
	Stainless steel (1½" dia.)	\square LH	☐ RH	
	Powder-coated white (11/4" dia.)	☐ LH	□ RH	
	☐ Hand-held shower assembly with	30" slide	bar and 60	" hose
	☐ Pressure balancing mixing valve			

S (available for all models)

Soap dish
Curtain rod (Not ANSI compliant)
Shower curtain
Vinyl flexible dam
6 11 d 1 11

Removable threshold □ Brass drain

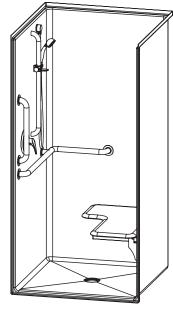
Colors:

Standard White

Other (contact customer service for custom color options)

Additional accessories:

For pricing of units and additional options, reference the Aquatic Price Book.



ES

Int. Dim. 36 W x 36 D x 75 1/8 H Ext. Dim. 38 W x 38 ¼ D x 77 H Skirt Ht. 34 skirt. NO interior threshold 182 lbs. gross Packaged Wt.

Material AcrylX™ applied acrylic

AcrylX™ Finished Products — Lifetime Limited

(30 year commercial)

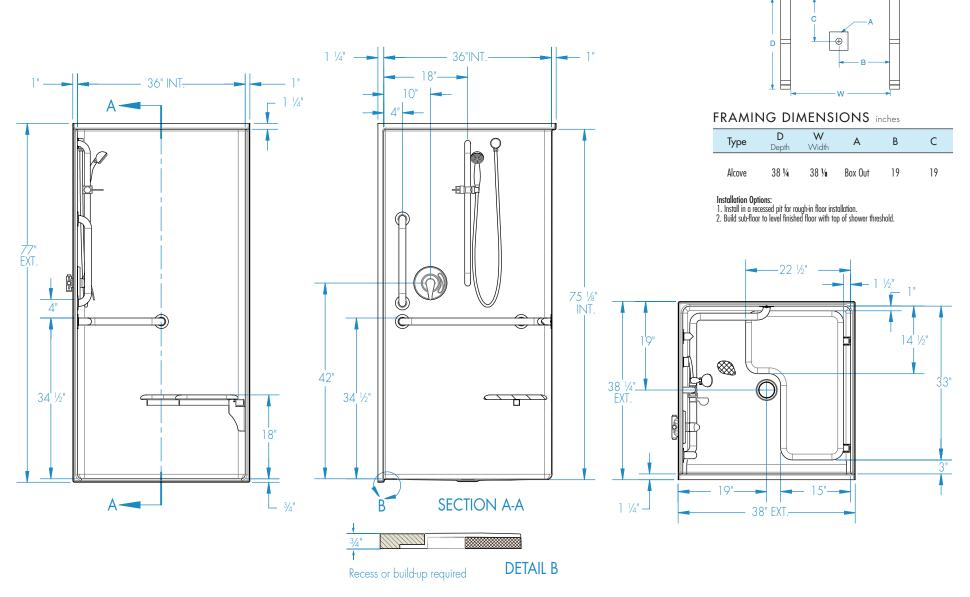
inches

To complete your order, this document must be signed and faxed to the Aquatic Centralized Customer Service Center.

Fax (866) 544-5353 • Phone (800) 945-2726

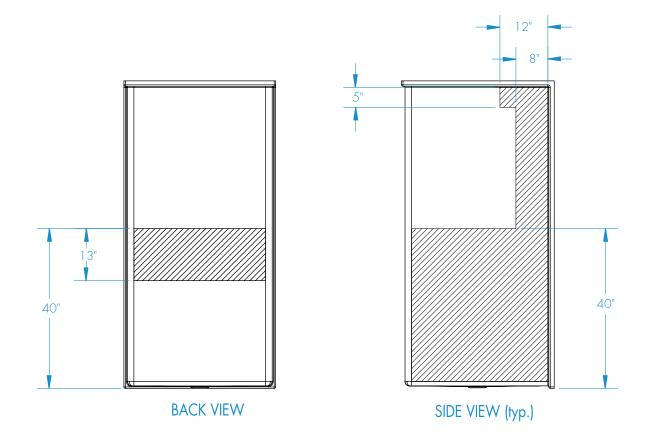
Please indicate changes needed.





Please indicate changes needed.

Reinforcement Locations (Standard)





Please indicate changes needed.

Curtain Rod and Soap Dish Locations (Standard Valve Configuration)

